# FLOS

## KAP SURFACE WALL Ø100

Number of heads

Mounting Wall surface

Lamps descriptionPower LED 9W 850 Im 3000K CRI 80Luminaire luminous fluxExtreme Cut-off. See reference number

Voltage (V) 110/240 Environment Indoor

## OPTICAL

Reflector finishWhiteAimingFixedLight distribution symmetrySymmetricBeam angle33°

### **ELECTRICAL**


Transformer availability Included
Transformer mounting Integral
Transformer type Electronic
Emergency Without
Insulation class Class I

### **PHYSICAL**

Diameter (mm) 100 Height (mm) 236

Construction material Extruded aluminum

**Weight (kg)** 0,90





# Kap Surface Wall Ø100 designed by FLOS Architectural

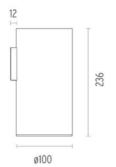
Luminaire for wall mounting with led light source. nonregulable 110/240V, 50-60hz power supply integrated in luminaire body.

03.5730.11A - 378lm White / White

03.5730.ASA - 378lm Brushed Aluminium / White

03.5730.ANA - 378lm Black / White

03.5730.B3A - 378lm Brown / White



#### CERTIFICATIONS











Flos.architectural@flos.com www.flos.com

# **FLOS**

## Kap Surface Wall Ø100 . Lamps



**Power LED** 

Lamp category:

LED

Socket:

Special base

Lamp type:

Power LED



Kap Surface Wall Ø100 designed by FLOS Architectural


Luminaire for wall mounting with led light source. nonregulable 110/240V, 50-60hz power supply integrated in luminaire body.

03.5730.11A - 378lm White / White

03.5730.ASA - 378lm Brushed Aluminium / White

03.5730.ANA - 378lm Black / White

03.5730.B3A - 378lm Brown / White



## **CERTIFICATIONS**













Flos.architectural@flos.com www.flos.com