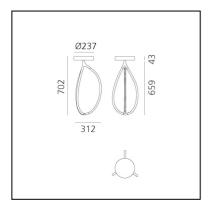
## Artemide

# Arrival 70 ceiling - Brass - APP Compatible

## Ludovica+Roberto Palomba







## LUMINAIRE

- Watt: 26W

- Lichtstrom (lm): 809lm

- CCT: **3000K**- Efficiency: **35%**- Efficacy: **31.12lm/W** 

- CRI: **90** 

- Dimmable Typology: Push

## **BESCHREIBUNG**

Arrival is a complete lamp family with dynamic, flowing shapes that sculpt light with delicate, graphic lines. Branching out from a central joint, common to all the different versions, each model has three arms that form a soft, organic geometric shape through a profile that is both light and structure. Each element has a section that leaves the aluminium profile visible from the outside while generating a light-diffusing surface inside.

The resulting elements blend into spaces with a presence that is discreet yet distinctive thanks to the shape and quality of the softly diffused light.

These are elegant lighting tools, perfect for use in multiple series or for combining the different versions together depending on the requirements of the installation spaces.

## **ARTIKELNUMMER: 1554010APP**

### **FUNKTIONEN**

- Artikelnummer: 1554010APP

- Farbe: **Brass** 

Installation: DeckenleuchteMaterial: Aluminium, siliconeSerie: Design Collection

- design: Ludovica+Roberto Palomba

## **DIMENSION**

Breite: cm 31.2Höhe: cm 70.2Breite Fuß: cm 4.3

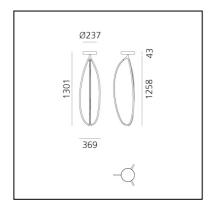


## Arrival 130 ceiling - Brass - APP Compatible

## Ludovica+Roberto Palomba







## **LUMINAIRE**

- Watt: 48W

- Lichtstrom (lm): 1618lm

- CCT: 3000K - Efficiency: 35% - Efficacy: 33.71lm/W

- CRI: 90

- Dimmable Typology: Push

## **BESCHREIBUNG**

Arrival is a complete lamp family with dynamic, flowing shapes that sculpt light with delicate, graphic lines. Branching out from a central joint, common to all the different versions, each model has three arms that form a soft, organic geometric shape through a profile that is both light and structure. Each element has a section that leaves the aluminium profile visible from the outside while generating a light-diffusing surface inside.

The resulting elements blend into spaces with a presence that is discreet yet distinctive thanks to the shape and quality of the softly diffused light.

These are elegant lighting tools, perfect for use in multiple series or for combining the different versions together depending on the requirements of the installation spaces.

## **ARTIKELNUMMER: 1555010APP**

### **FUNKTIONEN**

- Artikelnummer: 1555010APP

- Farbe: Brass

- Installation: Deckenleuchte - Material: Aluminium, silicone - Serie: Design Collection

- design: Ludovica+Roberto Palomba

## DIMENSION

- Breite: cm 36.9 - Höhe: cm 130.1 - Breite Fuß: cm 4.3

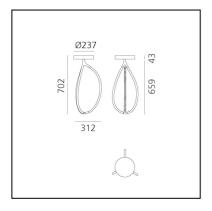


# Arrival 70 ceiling - Black - APP Compatible

## Ludovica+Roberto Palomba







## LUMINAIRE

- Watt: 26W

- Lichtstrom (lm): 809lm

- CCT: **3000K**- Efficiency: **35%**- Efficacy: **31.12lm/W** 

- CRI: **90** 

- Dimmable Typology: Push

## **BESCHREIBUNG**

Arrival is a complete lamp family with dynamic, flowing shapes that sculpt light with delicate, graphic lines. Branching out from a central joint, common to all the different versions, each model has three arms that form a soft, organic geometric shape through a profile that is both light and structure. Each element has a section that leaves the aluminium profile visible from the outside while generating a light-diffusing surface inside.

The resulting elements blend into spaces with a presence that is discreet yet distinctive thanks to the shape and quality of the softly diffused light.

These are elegant lighting tools, perfect for use in multiple series or for combining the different versions together depending on the requirements of the installation spaces.

## **ARTIKELNUMMER: 1554030APP**

### **FUNKTIONEN**

- Artikelnummer: 1554030APP

- Farbe: **Black** 

Installation: DeckenleuchteMaterial: Aluminium, siliconeSerie: Design Collection

- design: Ludovica+Roberto Palomba

## **DIMENSION**

Breite: cm 31.2Höhe: cm 70.2Breite Fuß: cm 4.3

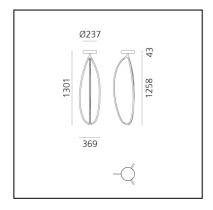


# Arrival 130 ceiling - Black - APP Compatible

Ludovica+Roberto Palomba







## LUMINAIRE

- Watt: 48W

- Lichtstrom (lm): 1618lm

CCT: 3000KEfficiency: 35%Efficacy: 33.71lm/W

- CRI: 90

- Dimmable Typology: **Push** 

## **BESCHREIBUNG**

Arrival is a complete lamp family with dynamic, flowing shapes that sculpt light with delicate, graphic lines. Branching out from a central joint, common to all the different versions, each model has three arms that form a soft, organic geometric shape through a profile that is both light and structure. Each element has a section that leaves the aluminium profile visible from the outside while generating a light-diffusing surface inside.

The resulting elements blend into spaces with a presence that is discreet yet distinctive thanks to the shape and quality of the softly diffused light.

These are elegant lighting tools, perfect for use in multiple series or for combining the different versions together depending on the requirements of the installation spaces.

## **ARTIKELNUMMER: 1555030APP**

### **FUNKTIONEN**

- Artikelnummer: 1555030APP

- Farbe: **Black** 

Installation: DeckenleuchteMaterial: Aluminium, siliconeSerie: Design Collection

- design: Ludovica+Roberto Palomba

## **DIMENSION**

Breite: cm 36.9Höhe: cm 130.1Breite Fuß: cm 4.3

